

Duracube<sup>®</sup> Privacy Panels are a versatile wet area screening solution providing privacy in open plan bathrooms and change rooms.

Privacy panels are usually installed between urinals or as a substitute for an airlock.

Childcare Privacy Panels separate toilets at early leaning centres and preschools.

Privacy panel options comprise wall mount, pedestal mount, childcare, full height and post fixed.

#### **Applications**

- > Schools and Universities
- > End Of Trip (EOT) Facilities
- > Shopping Centres
- > Sport and Gym Change Rooms
- > Defence Ablution Blocks
- > Corporate Amenities
- > Recreational Amenities

privacy

#### **Features & Benefits**

- > Privacy Panels are easy to install
- > Unobtrusive design
- > Compact Laminate colours will coordinate with partitioning system colour scheme
- > Compact Laminate is vandal and impact resistant construction material
- > Waterproof, suitable for hose cleaning
- > Easy to clean and sanitise, reducing maintenance time and cost
- > Oyster Grey powder-coat aluminium extrusions with stainless steel fixings

# **Privacy Panel Options**



Wall Mount (PWM)

Pedestal Mount (PPM)



#### Full Height (PFH)

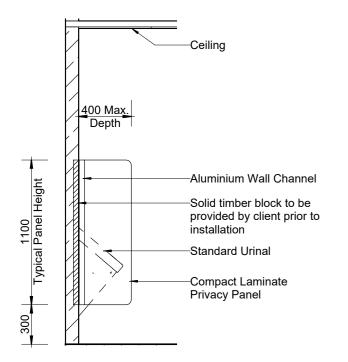


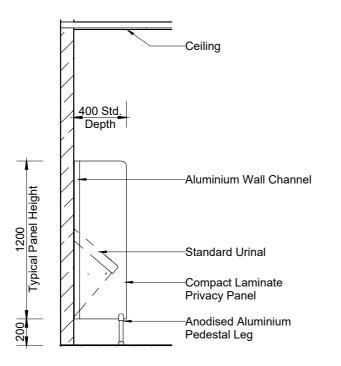


# Childcare (PCC)



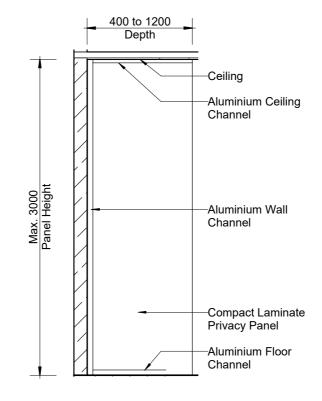
## Post Fixed (PPF)



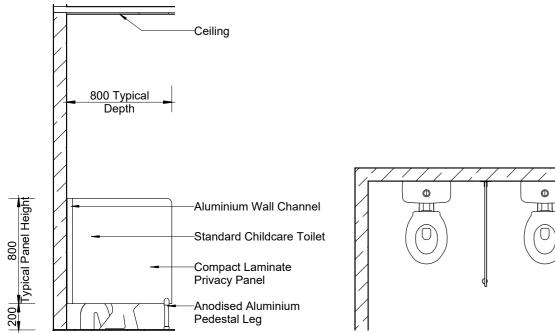




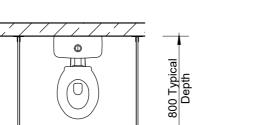








Privacy Panel - Childcare (PCC)

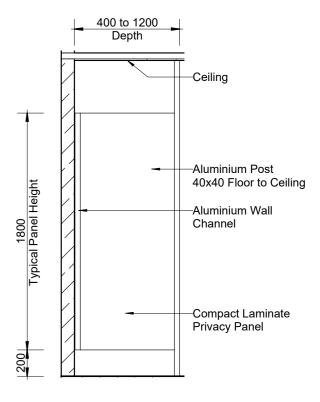


## HOW TO SPECIFY Duracube<sup>®</sup> Privacy Panels

Product Name	Material	Typical Height	Typical Width	Floor Mount / Ceiling Fixed
Duracube <sup>®</sup> Privacy Panel – Wall Mount (PWM)	Durasafe® 13mm Compact Laminate	1400mm AFFL	400mm	Wall mount only with aluminium T-channel.
Duracube <sup>®</sup> Privacy Panel – Pedestal Mount (PPM)		1400mm AFFL	400mm	Floor mount with adjustable 200mm aluminium pedestal legs.
Duracube® Privacy Panel – Childcare (PCC)		1000mm AFFL	800mm	Floor mount with adjustable 200mm aluminium pedestal legs.
Duracube <sup>®</sup> Privacy Panel – Full Height (PFH)		To Ceiling max. 3000mm	400mm to 1200mm	Floor mount with aluminium angle. Ceiling fixed with aluminium channel.
Duracube® Privacy Panel – Post Fixed (PPF)		2000mm AFFL	400mm to 1200mm	40 x 40mm floor to ceiling square post.

Note: Custom sizes and solutions are available upon request. Contact our sales team for assistance.





Privacy Panel - Post Fixed (PPF)